

Description

RKB is a range of straight flow in-line centrifugal duct fans designed for rectangular ducts. They are compact, high capacity fans which operate quietly and can be fitted in any position.RKB fans have backward curved impellers and are designed to cope with high pressure and long duct. The fans have a rigid housing made from galvanised steel. They are moisture proof and approved for use in outdoor environments. The motors are maintenance free and protected from overheating by thermo contacts. The impellers only require occasional cleaning. This cleaning is made easy with the RKBrsquo;s swing out design. All fans are supplied fully wired and ready to fit in a sealed installation unit. The fans are not intended for transporting grinding dust, soot or similar. RKB fans come in 25 sizes.



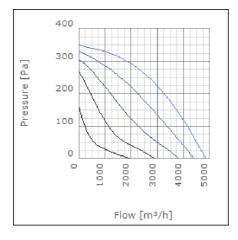
Technical data

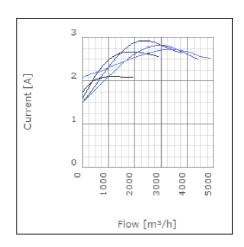
Parameter	Value	Unit
Voltage	230	V
Phase	1	~
Frequency	50	Hz
Power	0.56	kW
Current	2.73	Α
R.p.m.	15	r/s
Max. temperature of transported air	40	°C
Max. temperature of transported air when speed-controlled	40	°C
Sound pressure level at 3 m	55	dB(A)
Length	787	mm
Width	743	mm
Height	452	mm
Weight	40.5	kg
Enclosure class, motor	44	IP
Insulation class, motor	F	
Capacitor	12	μF
Duct connection	700x400 mm	

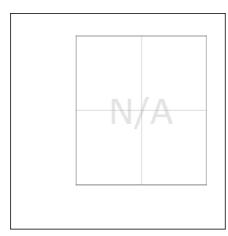
www.ostberg.com Page 1/4

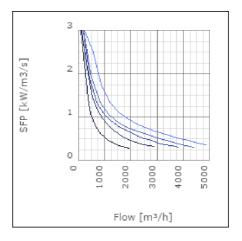


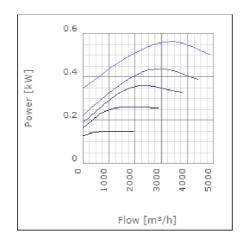
Diagrams

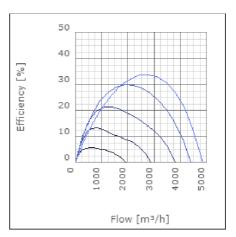








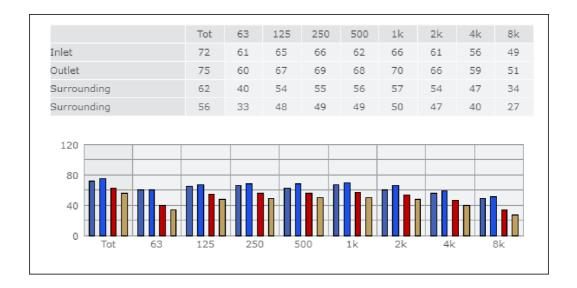




www.ostberg.com Page 2/4



Sound



Parameter

Distance: 3.000

Propagation type: Hemi-spherical

Equivalent absorption 20.00

area:

Checked point Working point

Flow	2812.95m³/h	Flow	2814.095m³/h
Static pressure	241Pa	Static Pressure	241Pa
		Power	0.56kW
		Speed	Or/s
		Current	2.7A
		Voltage	230V
		Efficiency	33.91%

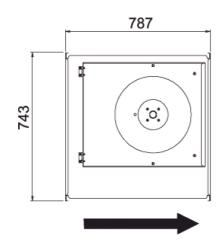
SFP

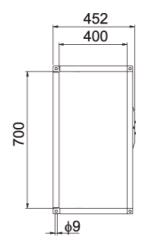
0kW/m3/s

www.ostberg.com Page 3/4



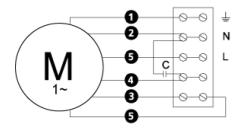
Dimensions





Wiring diagram

4040005



- M = Fan Motor
- M1) = Fan Motor
- (M2) Fan Moto
- M3 = Rotor Motor
- 1 = Yellow/Green
- 2 = Black
- E = Blue
- 2 = Brown
- = White (TW)
- 6 = Orange
- 7 = Grey
- 3 = Red
- 9 = Green 10 = Violet

Accessories

ETFV-94A

FRE 6

VRDE 3

VRS 4,0

VRTE 3

Electrical accessories

FLR 700x400 DS 700x400 LDR 700x400

www.ostberg.com Page 4/4